

# LHBT SERIES

High Lumen Industrial High-Bay LED Luminaire Open LED Design

Fixture Type:

Job Information:

# SPECIFICATIONS:

#### LED MODULES:

- High performance linear configured LED module boards.
- Each board consists of multiple mid-power, high efficacy LEDs in a precise layout eliminating the need for supplemental heat sinking.
- The boards produce an even and diffuse light which maximizes optical efficiency.
- Compatible with the dimming performance of the LED driver.
- Color temperatures available: 3500K, 4000K and 5000K.

#### LED DRIVERS:

- Factory programmable constant current LED power supply.
- Multiple standard drive current outputs (factory set by Mercury) are cataloged with their corresponding lumen package offerings. Upon request, custom drive current outputs and lumen packages are available.
- Note: Certain cataloged lumen packages may be provided with a non-programmable constant current LED power supply at Mercury's discretion. Contact factory if critical.
- Universal voltage input, 120V-277V, 50HZ-60HZ.
- Specification grade dimming down to 1% on 0-10V dimming controls.
- Optional 480V available on request.

#### LED LUMEN PACKAGES:

- Cataloged standard lumen packages. See attached chart for full details.
- Custom lumen packages pre-set are optional with programmable drivers only. Contact factory for details

#### HOUSING:

- Fabricated from heavy gauge code grade cold rolled steel with parts securely held into place with a combination of rivets and screws.
- Vented housing for additional heat management.White polyester powder coating finish on all
- parts for long lasting durability.
- Sufficient electrical knockouts are provided on the housing back and ends.
- Wiring access plate on back for easy installations.

#### **OPEN LED DESIGN:**

- Intended use with open LED modules maximizes lumen output.
- For very high mounting heights this may be beneficial and acceptable.
- If enclosed or diffused LED modules are required or desirable, See LHBT/R or LHBT/S series.

#### INSTALLATIONS AND OPTIONS:

- Intended to be suspended on aircraft cable, chain or stems. Cataloged on accessory matrix.
- Optional top mounting box accepts a single stem, conduit, pipe, or add additional locking-hook to box which accepts chain.
- Optional wired-in flex, cord and plug sets, and twist-lock plug sets.

#### **STANDBY LIGHTING OPTION:**

 Self-contained module, 10W or 12W as specified. Mounts on top of housing. Battery backup upon loss of power.

#### **OPTIONAL OCCUPANCY SENSOR:**

- Self-contained sensor (Leviton #OSFHU or equal) mounts directly to luminaire.
- Passive infrared (PIF) technology for individual luminaire control.
- Reliable coverage up to 40Ft. height.
- Interchangeable lenses for 360 degree or aisle way pattern.

#### CERTIFICATE OF SAFETY COMPLIANCE AND LISTINGS:

• Luminaire: UL and CUL listed 1598 and bears their label. Suitable for damp locations.

#### WARRANTY:

- 5-year limited warranty is standard. Special 10-year warranty available on a job-to-job basis. Complete LED warranty terms available at www.mercltg.com.
- Actual performance may differ as a result of end-user environment and application.
- LED luminaire is suitable to operate in ambient temperatures form -40C (-40F) to 40C (104F).
- The following exclusions apply: Luminaires with standby lighting options, integral lighting controls options, or wireless control options. Consult factory.

# **FEATURES:**

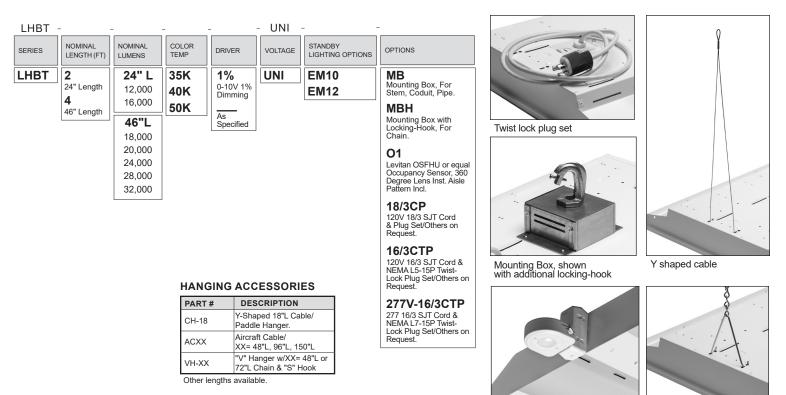
- High-Bay style linear ambient LED luminaire.
- Performance designed for very high lumen packages.
- Intended for the higher ceilings found in industrial locations as well as warehouses, big box retailing and gymnasiums.
- Ultra-thin thermally designed full body style housing.
- Open LED design maximizes available lumens and performance.
- Standard nominal lumen packages cataloged for a 24" length or a 46" length module.
- · Other lumen packages upon request.
- Digital LED technology provides high efficacy and energy efficiency.
- No maintenance required as High Bay LED luminaries require no re-lamping efforts. Extremely important with intended mounting heights up to 35 feet.
- Lumen maintenance; Reported L70 (hours) & L80 (hours) > 60,000.
- · CRI greater than 80.
- Fixture lumens per watt ratios up to 154.
- For new installations or direct replacement for older HID or fluorescent luminaries.
- American Made.





# LHBT SERIES

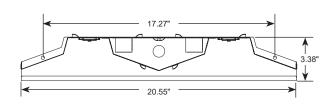
### Example: LHBT-4-28000HL-40K-1%-UNI

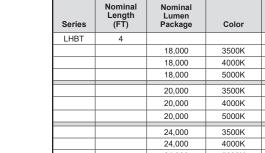


## PHOTOMETRICS:

All photometric reports are available at <u>www.mercltg.com</u>.

#### **CROSS SECTION:**





LUMEN PACKAGE:

Nominal

Length (FT)

2

Series

LHBT

	24,000	4000K	166	24,272	146
	24,000	5000K	166	24,856	150
	28,000	3500K	196	27,768	142
	28,000	4000K	196	28,164	144
	28,000	5000K	196	28,840	147
	32,000	3500K	223	31,132	140
	32.000	4000K	223	31.576	142

5000K

Actual wattage may differ by +/- 5% when operating between 120V-277V +/- 10%.

32.000

Sensor Detail, Levitan OSFHU

Nominal

Lumen

Package

12,000

12.000

12,000

16.000

16,000

16.000

V Hanger w/chain

Delivered

Lumens

11,858

12.006

12,316

15 556

15,788

16,166

Delivered

Lumens

18,056

18,316

18,752

19,812

20,096

20,576

23.932

32.332

Fixture

LPW

145

146

150

139

141

144

Fixture

LPW

148

150

154

146

148

151

144

145

Fixture

Power (W)

82

82

82

112

112

112

Fixture Power (W)

122

122

122

136

136

136

166

223

Color

3500K

4000K

5000K

3500K

4000K

5000K

