LIGHTPERIMETER

UPDATED ON 02-21-25

Cataloged standard or custom set

Continuous dimming capability down to

Fixture lumens per watt ratios up to 123.

illuminated, end-sleeve is a new optional

feature which allows on-site luminaire

lumens-per-foot performances. 80 CRI standard. 90 CRI available.

Tunable white feature optional.

Standard and custom corners.

Telescoping adjustable, fully

adjustability from +5.75" to -6".

Asymmetric Lens with 1" regression

1% on 0-10V controls.

CCEA option available.

American Made.

New Feature

IC rated.


RECESSED PERIMETER LINEAR SYSTEM 1". 2" OR 3" DEEP REGRESSION

MLP3 SERIES

14

G н Т 1 N G

Architectural Linear LED Illuminating System | LIGHTPERIMETER



0

Standard Features:

- Recessed perimeter linear system. Enhances and defines the perimeter of the ceiling while making a space feel bigger and brighter.
- Mounts against the wall and provides a defined floating edge to the ceiling.
- Housing regresses up into the ceiling; 1-, 2-, or 3-inches.
- Direct downlighting for wall and general room illumination.
- Extruded aluminum housing for perfectly straight lines of light.
- Approximate 3-1/2" opening from ceiling to wall.
- Linear lengths; 2-ft. and above in increments of one-inch.
- Custom formulated lens from high diffusion extruded acrylic.
- Non-glare matte-white polyester pow

powder coating finish.

Performance - HTA

Lumens per Foot

400

500

625

825

1160

930

Based on 4Ft. Module, 3500K, 80 CRI, 3" Deep Regression- Signify LV6 LED Boards Total Color System Watts Lumens Lumens (4Ft) per Wa (LPW (W) 1600 35K 13.0 123

122

121

117

112

Multiplier for other 3000K 3500K 4000K 5000K

Color Temp (K) 97% 100% 102% 103%

Made in USA

Actual performance may differ by +/- 5% when operating between 120V-277V +/- 10%. Consult Factory for 90 CRI performances

Performance - ASO

3720

2000

2500

3300

4640

35K

35K

35K

35K

Based on 4Ft. Module, 3500K, 80 CRI, 3" Deep Regression- Signify LV6 LED Boards Lumens per Foot Total Colo System Lumens Watts (W) Lumens (4Ft) per Watt (LPW) 400 1600 35K 15.5 103 35K 500 2000 19.6 102 35K 25.2 625 2500 99 850 3400 35K 35.3 96

13.0

16.4

21.0

414

Multiplier for other Color Temp (K) 3000K 97% 3500K 100% 4000K 102% 5000K 103%

Actual performance may differ by +/- 5%

Multiplier for other

100% 102%

103%

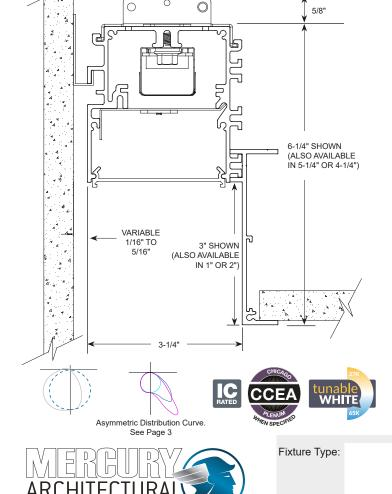
Color Temp (K)

3000K 97% 3500K

4000K

5000K

when operating between 120V-277V +/- 10%. Consult Factory for 90 CRI performances.



Mercury Lighting Products Co, Inc. | 20 Audrey Place | Fairfield, NJ 07004 | Tel: 800.637.2584 | Fax: 973.244.9522 | mercltg.com Specifications subject to change, consult factory when critical.

35K 40.0 93 Performance - ASYM Based on 4Ft. Module, 3500K, 80 CRI, 1" Deep Regression- Signify LV6 LED Boards

based on 4FL Module, 3500K, 60 CRI, 1 Deep Regression					
Lumens per Foot	Total Lumens (4Ft)	Color	System Watts (W)	Lumens per Watt (LPW)	
400	1600	35K	13	123	
500	2000	35K	16	125	
625	2500	35K	20	125	
825	3300	35K	26	127	Act
1100	4400	35K	49	90	wh

tual performance may differ by +/- 5% nen operating between 120V-277V +/- 10%. Consult Factory for 90 CRI performances

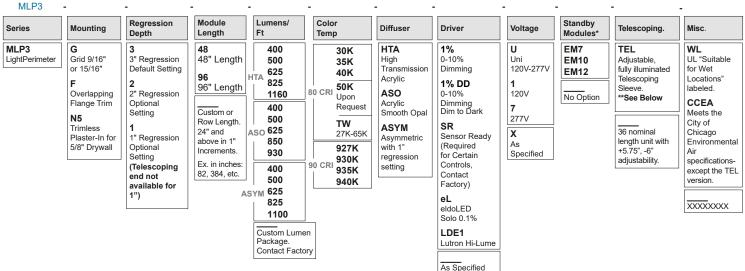
Note: Use same multipliers and qualifiers as on the other two performance tables. Job Information:



MLP3 Series | LIGHTPERIMETER

Architectural Linear LED Illuminating System | Recessed Perimeter Linear System | 1", 2" or 3" Deep Regression

Ex: MLP3-N5-3-96-930-35K-ASO-1%-U-EM12



*Available in modules of 4-ft. and longer. / Maximum 625 Lumens per foot packages.

Housings

Extruded aluminum profile in a 0.080-inch wall thickness.

Maximum length of each linear component is 8-ft. .060 aluminum ends are provided where needed at row termini.

A one-piece 14GA galvanized steel joiner/aligner bracket is provided for each joint between housings. Internal cold-rolled steel components.

Housing intended for recessing at the perimeter of drywall or grid type ceiling systems.

Wall side of housing mounts directly to the wall.

A custom formulated non-glare matte-white polyester powder coating provides an extremely durable and long-lasting finish.

Diffusers

Seamless fit diffusers. Flawless and consistent endto-end fit.

ASO diffuser: extruded from custom formulated smooth opal acrylic material.

HTA diffuser: extruded from custom formulated high transmission white acrylic material.

ASYM diffuser: Asymmetric extruded acrylic lens with 1" regression

LED Modules

High performance linear configured LED module boards.

Each board consists of multiple mid-power, high efficacy LEDs in a precise layout eliminating the need for supplemental heat sinking.

The boards produce an even and diffuse light which maximizes optical efficiency.

Compatible with the dimming performance of the LED driver.

Color temperatures available 80 CRI: 3000K, 3500K and 4000K. Upon request: 5000K.

Color temperatures available 90 CRI: 2700K, 3000K, 3500K and 4000K.

Tunable White Option

Field tunable range 2700K through 6500K.



LED Drivers

Factory programmable constant current LED power supply.

Multiple standard drive current outputs (factory set by Mercury) are cataloged with their corresponding lumens-per-foot offering. Upon request, custom drive current outputs and lumens-per-foot options are available.

Universal voltage input, 120V-277V, 50HZ-60HZ. Continuous dimming capability down to 1%-standard. 0.1% available upon request.

Sensor ready (SR) drivers compatible with most lighting controls are optional. Consult factory.

Lutron driver available: LDE1 series.

Standby Lighting Options

Self-contained module, 7W, 10W or 12W as specified. Battery backup upon loss of power. Available in modules of 4-ft. and longer. (Limited to 625 Lumens per foot packages).

Corners

Standard 90 degree corners for inside or outside turns.

Custom angled corners.

Installations

Designed for recessing at the perimeter of drywall or grid type ceiling systems.

Wall side of housing mounts easily on separate wall mounting bracket system.

Drywall ceiling options: Trimless housing (N5) for 5/8" drywall requires plastering-in by others after installation. Overlapping flange trim (F) neatly closes off drywall opening. **Note: For all drywall installations, fixtures must be installed prior to ceiling.**

Grid ceiling option (G): flange sits on grid system, or tiles and cross tees can rest on flange.

Ceiling side of N5 housing must be supported by threaded rod by others.

Ceiling side of F or G housings must be supported by either wire supports or threaded rod by others.

Lengths of 8-ft. and less to use one housing with two ends pre-installed.

Lengths over 8-ft. will be engineered to job requirements using multiple housings with one end pre-installed at each row end.

Options

Lengths over 8-ft. will include appropriate job required quick-connect plug-thru wire harnesses and housing joiners.

Fully Illuminated Telescoping End-Sleeve

New optional feature allows on-site luminaire length adjustability from +5.75" to -6". Contact factory for details.

Standard telescoping unit is 36" nominal length.

**Available for use with all mounting options on 2" and 3" regress depths only.

Certificate of Safety Compliance and Listings

Luminaire: UL and CUL listed 1598 and bears their label. Suitable for damp locations.

IC rated.

Optional: Suitable for wet locations marking is available. Some limitations apply. Contact factory for all details.

CCEA option meets the City of Chicago Environmental Air specifications-Except the TEL version.

Warranty

5-year limited warranty is standard. Special 10-year warranty available on a job-to-job basis. Complete LED warranty terms available at <u>www.mercltg.com</u>.

Actual performance may differ as a result of end-user environment and application.

Most LED luminaires are suitable to operate in ambient temperatures from -20C (-4F) to 25C (77F).

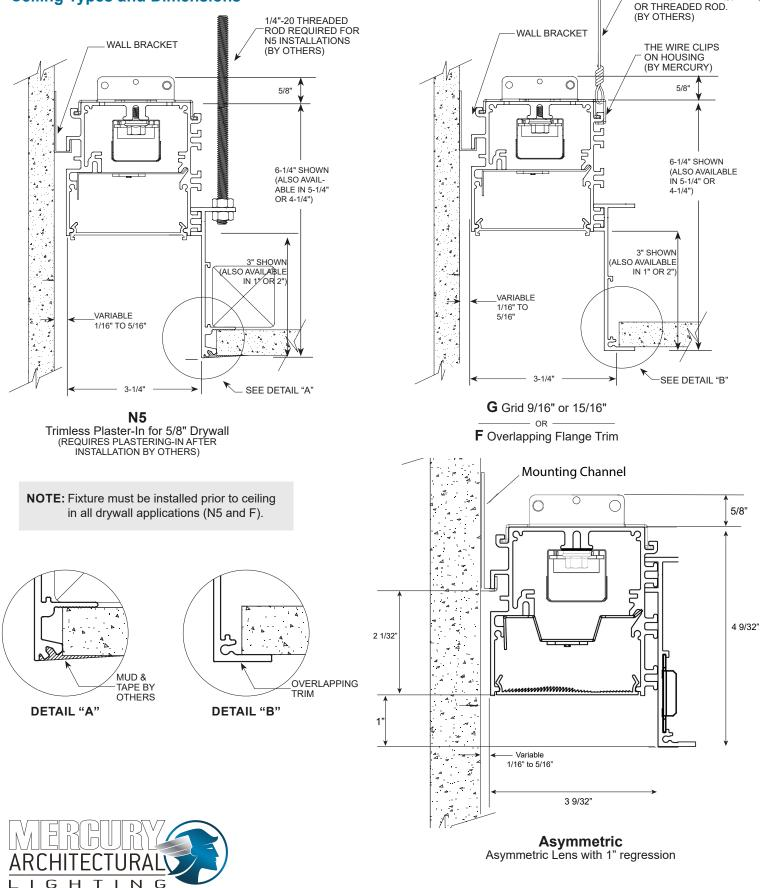
The following exclusions apply: Luminaires with standby lighting option, integral lighting controls options, or wireless control options. Consult factory. LM-79 testing was measured under a controlled 25C (77F) ambient operating temperature.

Mercury Lighting Products Co, Inc. | 20 Audrey Place | Fairfield, NJ 07004 | Tel: 800.637.2584 | Fax: 973.244.9522 | mercltg.com Specifications subject to change, consult factory when critical.

MLP3 Series | LIGHTPERIMETER

Architectural Linear LED Illuminating System | Recessed Perimeter Linear System | 1", 2" or 3" Deep Regression

Ceiling Types and Dimensions



Mercury Lighting Products Co, Inc. | 20 Audrey Place | Fairfield, NJ 07004 | Tel: 800.637.2584 | Fax: 973.244.9522 | mercltg.com Specifications subject to change, consult factory when critical. WIRE SUPPORT REQUIRED,

MLP3 Series | LIGHTPERIMETER

Architectural Linear LED Illuminating System | Recessed Perimeter Linear System | 1", 2" or 3" Deep Regression

FULLY ILLUMINATED TELESCOPING END

