
# **IGHTSTREAMS**



## MLD3-N5/F PoE SERIES

**Drop or Flat Lens Recessed Mount for Drywall Ceilings** 

## Architectural Linear LED Illuminating System | LIGHTSTREAMS 3



#### **Features**

- Power over Ethernet (PoE) enabled as Molex CoreSync.
- Tunable white feature for standard system or PoE system.
- · Extruded aluminum housing for perfectly straight lines of light.
- Narrow 3-inch wide profile.
- Linear lengths; 2-ft. and above in
  - increments of one-inch. Featured lens is a 1/2-inch drop style.
  - Optional: 1-inch or 1-1/2 inch drop lens.
  - Optional: flat style lens.
- Recessed for drywall ceiling types; trimless or overlapping flange trim.
- Standard and custom corners.

- Custom formulated high diffusion extruded acrylic lens.
- Non-glare matte-white polyester powder coating finish.
- CCEA option available.
- IC Rated. Cataloged standard or custom set lumens-per-foot performances.
- 80 CRI standard. 90 CRI available.
- Fixture lumens per watt ratios up to 120.
- American Made.



Multiplier for other Color Temp (K)

97%

100%

102%

103%

3000K

3500K

4000K

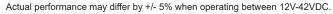
5000K

## 3" $\cap$ 2-7/8" \_ ſſ 1/2" 4-1/2"

## Performance

0.01

Lumens per	Delivered	System	Lumens per								
Foot	Lumens (L)	Watts (W)	Watt (LPW)								
A05 LENS											
400	1600	14.4	111								
500	2000	18.1	110								
625	2500	22.9	109								
825	3300	31.3	105								
1060	4240	41.7	102								
A10 LENS											
400	1600	14.1	113								
500	2000	17.8	112								
625	2500	22.7	110								
825	3300	30.8	107								
1070	4280	41.5	103								
A15 LENS											
400	1600	13.4	120								
500	2000	16.8	119								
625	2500	21.2	117								
825	3300	28.9	114								
1130	4520	41.5	109								





Fixture Type:

Job Information:



Mercury Lighting Products Co, Inc. | 20 Audrey Place STE 2 | Fairfield, NJ 07004-3416 | Tel: 800.637.2584 | Fax: 973.244.9522 | mercltg.com Specifications subject to change, consult factory when critical.



## MLD3-N5/F PoE Series | LIGHTSTREAMS 3

Architectural Linear LED Illuminating System | Drop or Flat Lens | Recessed Mount for Drywall Ceilings Ex. MLD3-N5-144-825-35K-40VDC-A10-180996



MLD3 -		- ·		_	– 40VDC ·		-	-	-
SERIES	MOUNTING	MODULE OR ROW LENGTH	LUMENS/ FT	COLOR TEMP	LED MODULES FORWARD VOLTAGE	DIFFUSER	MOLEX DRIVER	EMERGENCY LIGHTING	MISC.
MLD3 LightStreams 3	N5 Trimless Plaster-in for 5/8° Drywall N1 Trimless Plaster-in for 1-2° Drywall F Overlapping Flange Trim	48 48" Length 96" Length 144 144" Length Custom or Row Length. 24" and above in 1" increments. Ex. in inches 82, 384, etc.	825 1060 A10 LENS 400 500 625	30K 35K 40K 80 CRI 50K Upon Request TW 27K-57K 90 CRI 930K 935K 940K	40VDC	A05 1/2" Drop A10 1" Drop A15 1-1/2" Drop ASO Flat	Single Channel 180996-XXXX-250-300mA 180996-XXXX-300-350mA 180996-XXXX-300-500mA 180996-XXXX-710-880mA 180996-XXXX-710-880mA Dual Channel 180996-XXXX-300-350mA 180996-XXXX-300-500mA 180996-XXXX-510-700mA 180996-XXXX-710-880mA 180996-XXXX-890-1050mA	Single Channel CORESM-00350 CORESM-00500 CORESM-00500 CORESM-01050 CORESM-00880 Dual Channel COREDM-00350 COREDM-00500 COREDM-00500 COREDM-01050 COREDM-01050 COREDM-00880	WL UL "Suitable for Wet Locations" labeled. CCEA Meets the City of Chicago Environmental Air specifications.

401/00

#### Housings

Extruded aluminum profile in a 0.080-inch wall thickness. Maximum length of each linear component is 12-ft.

.060 aluminum ends are provided where needed at row termini.

A one-piece 14GA galvanized steel joiner/aligner bracket is provided for each joint between housings.

Internal cold-rolled steel components.

A custom formulated non-glare matte-white polyester powder coating provides an extremely durable and long lasting finish.

Housing intended for recessing into drywall type ceiling systems.

Trimless housing for plaster-in or overlapping flange trim. See ceiling types section.

#### Diffusers

Seamless fit diffusers. Flawless and consistent

end-to-end fit.

Extruded from custom formulated acrylic smooth opal material.

Allows for maximum light transmission while eliminating pixilation and hot spots.

Standard diffuser is 1/2-inch drop style.

Optional diffusers; 1-inch or 1-1/2-inch drop style or flat style.

Smooth finish compliments the architectural elements.

#### **LED Modules**

High performance linear configured LED module boards. Each board consists of multiple mid-power, high efficacy LEDs in a precise layout eliminating the need for

supplemental heat sinking. The boards produce an even and diffuse light which maximizes optical efficiency.

Color temperatures available 80 CRI: 3000K, 3500K and 4000K. Upon request: 5000K.

Color temperatures available 90 CRI: 2700K, 3000K, 3500K and 4000K.

#### **Tunable White Option**

Field tunable range 2700K through 5700K. 80CRI.



**PoE Drivers** 

UL 2108 Listed. Plenum Rated. LED output voltage range 12-42VDC. Class 2 rated electrical device. Available in both single channel and dual channel. Efficiency: 92% (typical) at 52VDC input, full load. Constant Current accuracy +/- 3%. Ambient temperature: 0 to 40°C (32 to 104°F). Storage temperature: -40 to 85°C (-40 to 185°F). Max case temperature: 75°C (167°F).

Environmental rating: Indoor.

#### Dimming Performance- PoE Driver Dimming: PWM

Dimming type: Linear Dimming frequency: 500Hz Dimming range: 1-100%

#### **Molex- PoE Driver**

The Molex CoreSync Programmable Smart LED Driver is a compact low voltage, DC/DC LED driver that can be programmed to specific power outputs, for driving Constant Current LED engines in a wide variety of light fixtures.

Controlled, powered and integrated with a Molex CoreSync PoE Gateway.

This DC system provides 71.3 usable watts at the powered device, it operates at 52 VDC and has an amperage allowance 1.73 amps.

Using this product gives the end user the option of making their building a smart building combining IT and OT to one platform, while being able to control but not limited to camaras, shades, occupancy, traffic patterns and DLH.

#### **CoreSync Emergency Lighting Bypass**

UL 924 Compliant, Indoor Rated. Ambient operating temperature 0-40C (32-104F).

#### **Electrical-ELB**

EM input: 110-277 VAC. Output: 12-42 VDC up to 1050MA. Standby Power: 1W.

#### **Operation-ELB**

In the event of a power failure, PoE power source failure or disconnection of cabling, the module will bypass normal PoE control and activate the emergency power source. The fixture will power to full brightness and return to normal operation once the emergency has been cleared.

#### Corners

Standard 90-degree corners. Custom angled corners.

#### Installations

Designed for recessed installation into drywall type ceiling systems.

See ceiling types section for typical installations.

Trimless housing requires plastering-in after installation. Overlapping trim neatly closes off drywall opening.

For all recessed grid applications see appropriate specification sheets for those ceiling types.

Lengths of 12-ft. and less to use one housing with two ends pre-installed.

Lengths over 12-ft. will be engineered to job requirements using multiple housings with one end pre-installed at each row end.

Lengths over 12-ft. will include appropriate job required quick-connect plug-thru wire harnesses and housing joiners.

Wiring access plate provided on top. End plates have 7/8" KO.

## Certificate of Safety Compliance and Listings

Luminaire: UL and CUL listed 1598 and bears their label. Suitable for damp locations.

Optional: Suitable for wet locations marking is available. Some limitations apply. Contact factory for all details. IC Rated.

CCEA option meets the City of Chicago Environmental Air specifications.

#### Warranty

5-year limited warranty is standard. Special 10-year warranty available on a job-to-job basis. Complete LED warranty terms available at <u>www.mercltg.com</u>.

Actual performance may differ as a result of end-user environment and application.

Most LED luminaires are suitable to operate in ambient temperatures from -20C (-4F) to 25C (77F).

The following exclusions apply: Luminaires with standby lighting option, integral lighting control options, or wireless control options.

Consult factory.

LM-79 testing was measured under a controlled 25C (77F) ambient operating temperature.

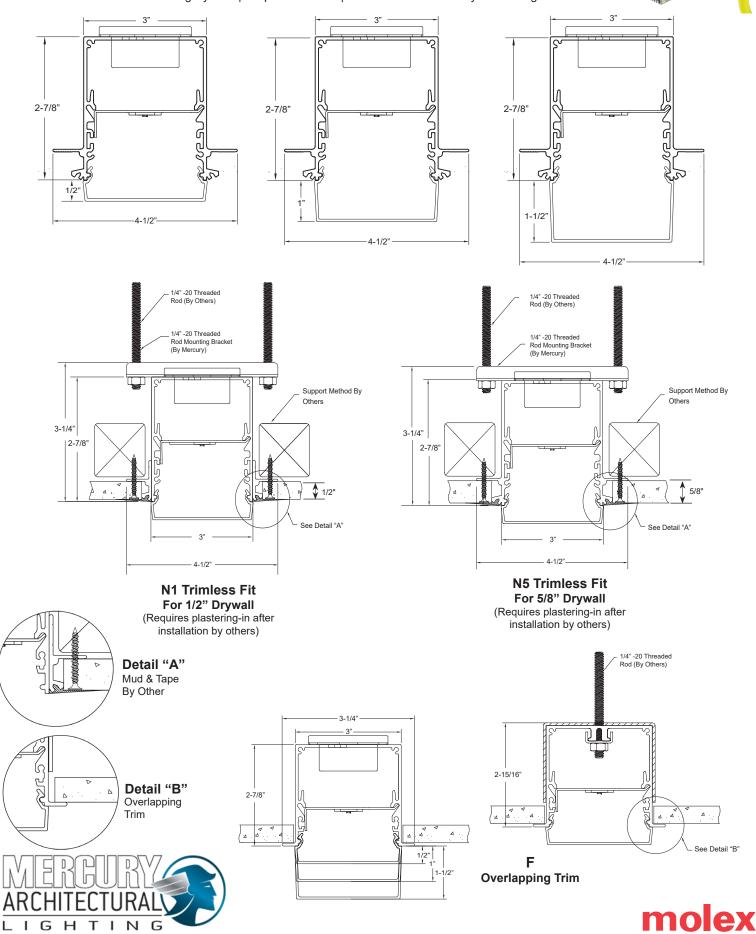


Mercury Lighting Products Co, Inc. | 20 Audrey Place STE 2 | Fairfield, NJ 07004-3416 | Tel: 800.637.2584 | Fax: 973.244.9522 | mercltg.com Specifications subject to change, consult factory when critical.

### MLD3-N5/F PoE Series | LIGHTSTREAMS 3

Architectural Linear LED Illuminating System | Drop or Flat Lens | Recessed Mount for Drywall Ceilings





Mercury Lighting Products Co, Inc. | 20 Audrey Place STE 2 | Fairfield, NJ 07004-3416 | Tel: 800.637.2584 | Fax: 973.244.9522 | mercltg.com *Specifications subject to change, consult factory when critical.*