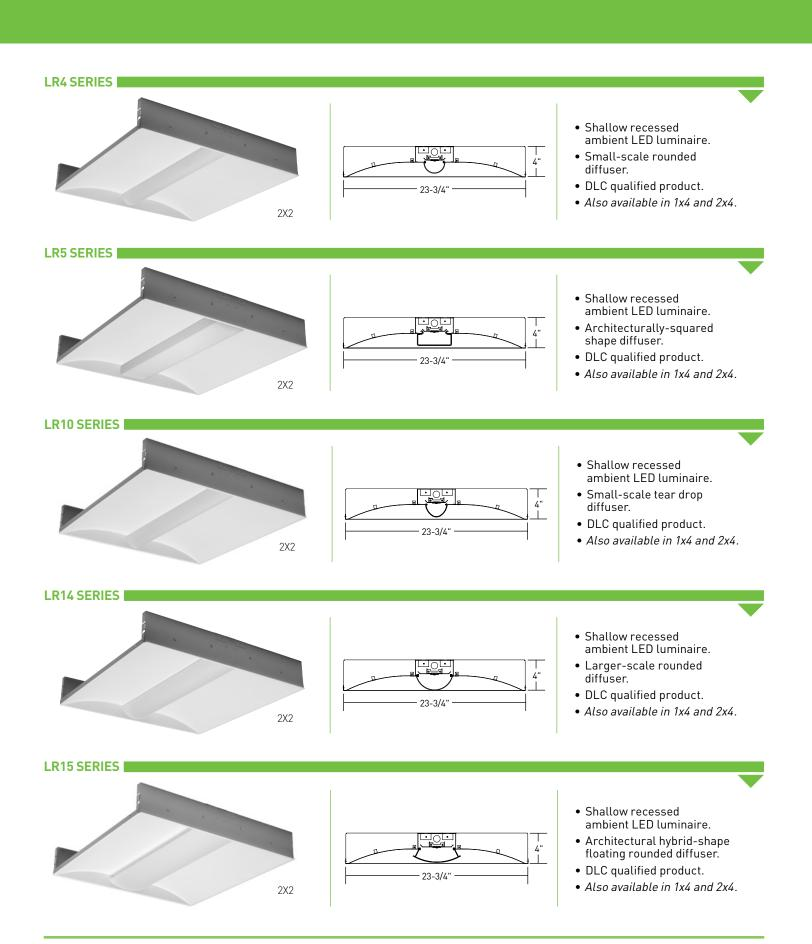
LED LUMINAIRES MERCURY LIGHTING | 2018



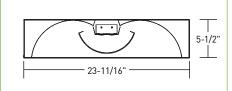
architectural - recessed





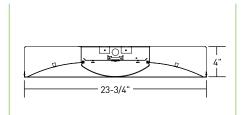
LR16W SERIES





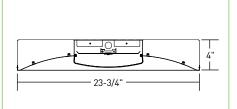
- Recessed ambient LED luminaire.
- Center perforated metal light shield.
- Also available in 2x4.





- Shallow recessed ambient LED luminaire.
- Wider scale gently-curving high transmission acrylic diffuser.
- DLC qualified product.
- Also available in 2x4.

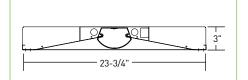




- Shallow recessed ambient LED luminaire.
- Architectural hybrid-shape high transmission acrylic diffuser.
- DLC qualified product.
- Also available in 2x4.

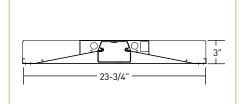




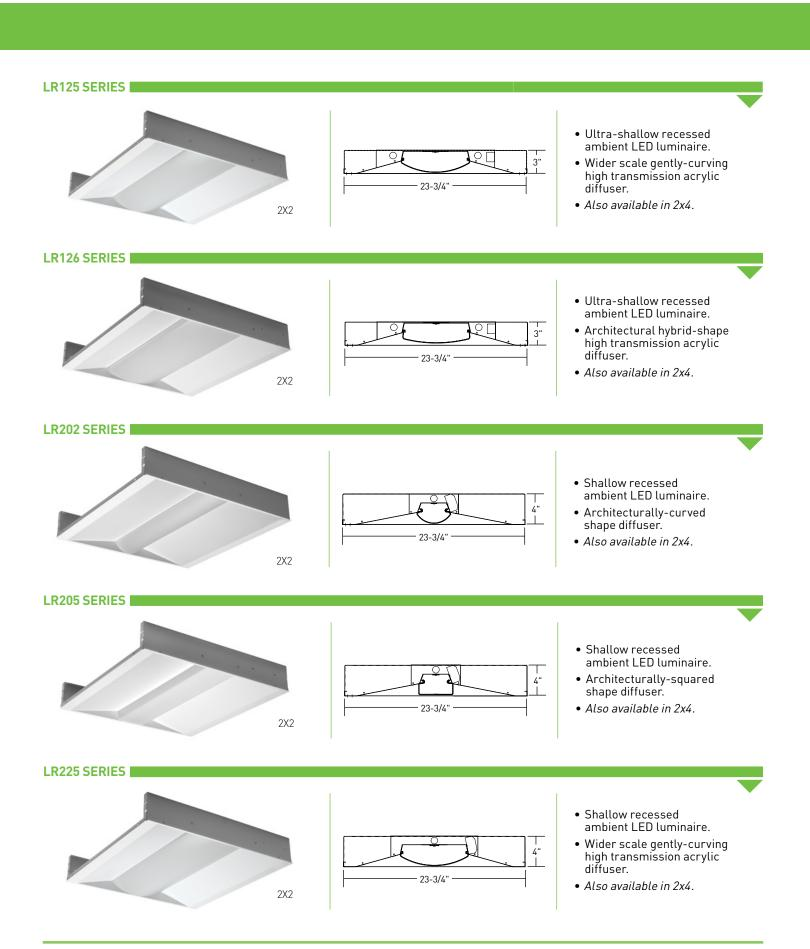


- Ultra-shallow recessed ambient LED luminaire.
- Architecturally-curved diffuser.
- Also available in 2x4.



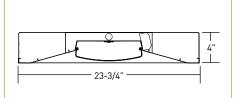


- Ultra-shallow recessed ambient LED luminaire.
- Architecturally-squared diffuser.
- Also available in 2x4.



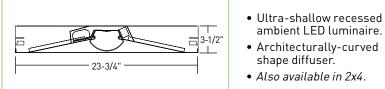
LR226 SERIES





- Shallow recessed ambient LED luminaire.
- Architectural hybrid-shape high transmission acrylic diffuser.
- Also available in 2x4.

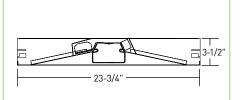
2X2



LR305 SERIES

LR302 SERIES





ambient LED luminaire.

shape diffuser.

- Ultra-shallow recessed ambient LED luminaire.
- Architecturally-squared shape diffuser.
- Also available in 2x4.

intelligent lighting

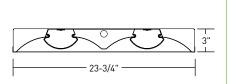
Encelium | Enlighted | Magnum Energy Solutions | Philips | Wattstopper

Mercury Lighting has partnered with the following Lighting Control Companies to offer the largest most comprehensive package of Intelligent LED Luminaires available anywhere.

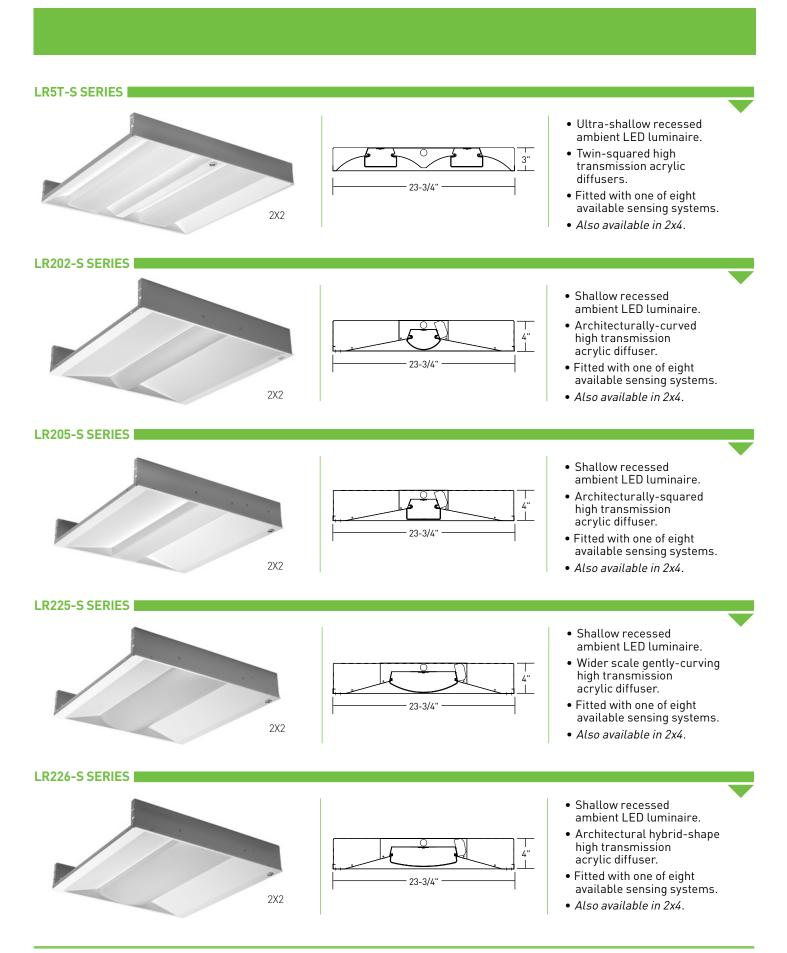


LR2T-S SERIES I



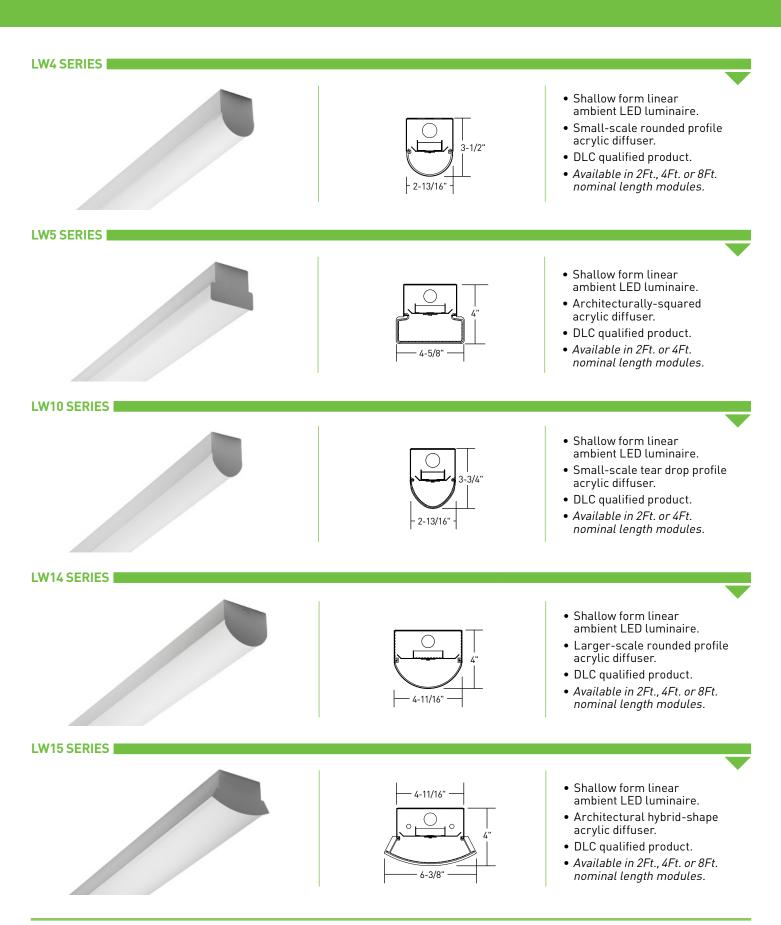


- Ultra-shallow recessed ambient LED luminaire.
- Twin-curved high transmission acrylic diffusers.
- Fitted with one of eight available sensing systems.
- Also available in 2x4.



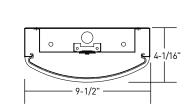
architectural – surface & wall





LW25 SERIES

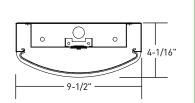




- Wide profile linear ambient LED luminaire.
- Gently-curving high transmission acrylic diffuser.
- DLC qualified product.
- Available in 2Ft., 4Ft. or 8Ft. nominal length modules.

LW25 SERIES (MODULE)

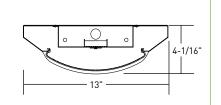




- Small module linear ambient LED luminaire.
- Gently-curving, extra-wide high transmission acrylic diffuser.
- Available in 1Ft. nominal length module.

LW25W SERIES

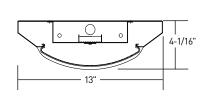




- Wide profile linear ambient LED luminaire.
- Gently-curving high transmission acrylic diffuser.
- DLC qualified product.
- Available in 2Ft., 4Ft. or 8Ft. nominal length modules.

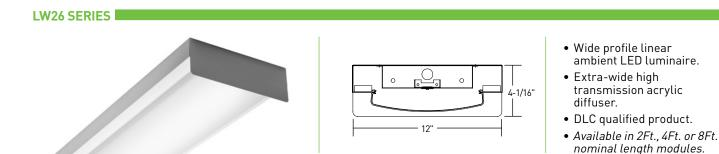
LW25W SERIES (MODULE)

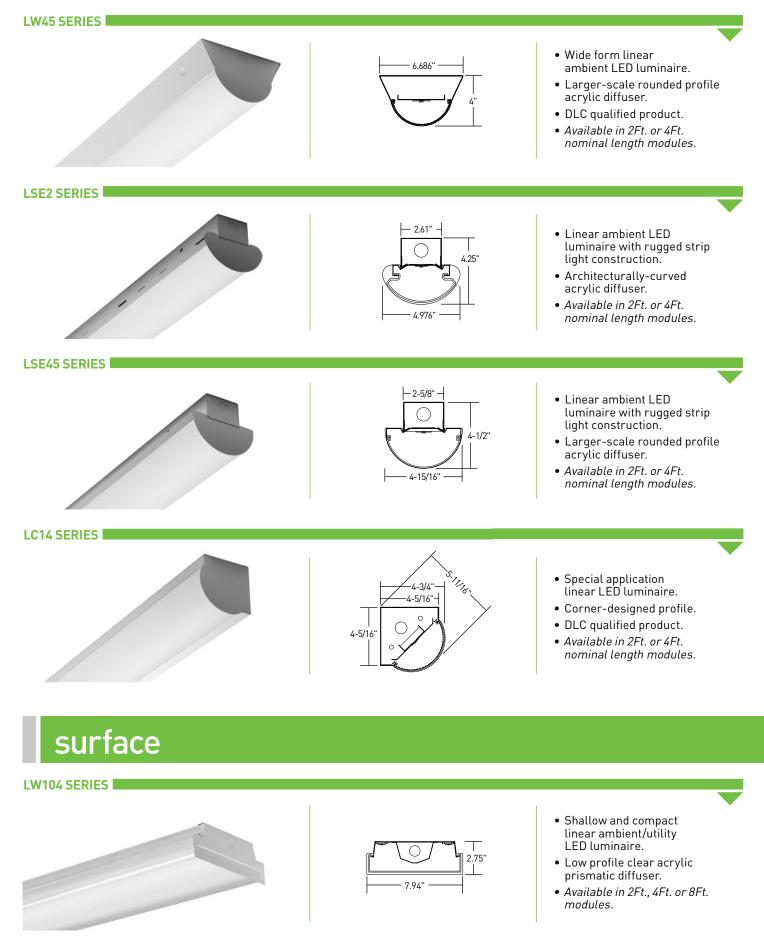




- Small module linear ambient LED luminaire.
- Gently-curving, extra-wide high transmission acrylic diffuser.

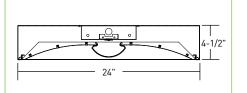
• Available in 1Ft. nominal length module.



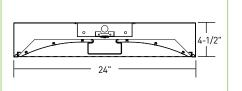


LM2 SERIES





- Surface module ambient LED luminaire.
- Architecturally-curved shape diffuser.
- Also available in 1x4 and 2x4.

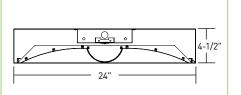


- Surface module ambient LED luminaire.
- Architecturally-squared shape diffuser.
- Also available in 1x4 and 2x4.

LM14 SERIES

LM5 SERIES

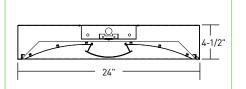




- Surface module ambient LED luminaire.
- Larger-scale rounded shape diffuser.
- Also available in 1x4 and 2x4.

LM15 SERIES

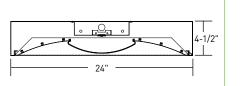




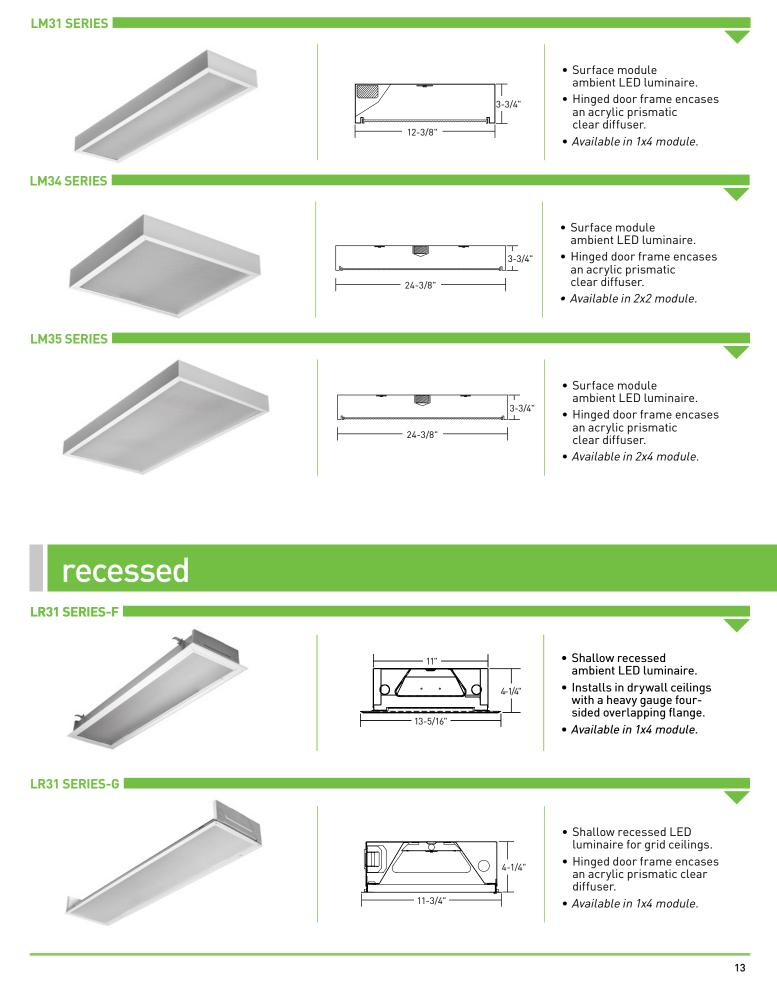
- Surface module ambient LED luminaire.
- Architectural hybrid-shape floating rounded diffuser.
- Also available in 1x4 and 2x4.

LM25 SERIES

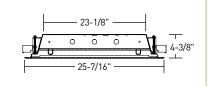




- Surface module ambient LED luminaire.
- Wider scale gently-curving shape diffuser.
- Also available in 2x4.



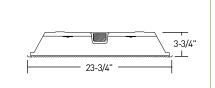




- Shallow recessed ambient LED luminaire.
- Installs in drywall ceilings with a heavy gauge four-sided overlapping flange.
- Available in 2x2 module.

LR34 SERIES-G

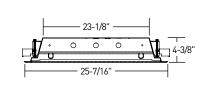




- Shallow recessed LED luminaire for grid ceilings.
- Hinged door frame encases an acrylic prismatic clear diffuser.
- Available in 2x2 module.

LR35 SERIES-F

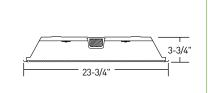




- Shallow recessed ambient LED luminaire.
- Installs in drywall ceilings with a heavy gauge foursided overlapping flange.
- Available in 2x4 module.

LR35 SERIES-G



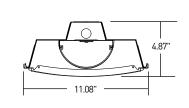


- Shallow recessed LED luminaire for grid ceilings.
- Hinged door frame encases an acrylic prismatic clear diffuser.
- Available in 2x4 module.

industrial

L60 SERIES





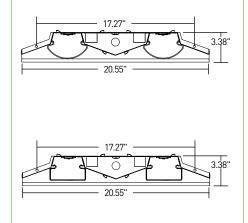
- High Bay style linear ambient LED luminaire.
- Rounded profile acrylic diffuser sits behind the cross blades.
- Available in 4Ft. or 8Ft. nominal length modules.



INSTALLATION: SKI BARN | NEW JERSEY **PICTURED:** LW15 Series (LEFT) & LW4 Series with Side Reflector & Custom Color (RIGHT)

LHBT/R OR S SERIES



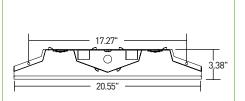


- High Bay style linear ambient LED luminaire.
- Twin linear diffusers extruded from custom formulated high transmission acrylic material.
- Architecturally-curved or squared profiles as specified.
- Available in 2Ft. or 4Ft. nominal length modules.

LHBT SERIES

LHBT/S







- High Bay style linear ambient LED luminaire.
- Ultra-thin thermally designed full body style housing.
- Open LED design maximizes available lumens and performance.
- If enclosed or diffused LED modules are required or desirable, see LHBT/R or LHBT/S series.
- Available in 2Ft. or 4Ft. nominal length modules.

LI6 SERIES

LW3 SERIES







9-3/8"

2-13/16"

9-3/8"

9-5/8

1-1/4" -

10-7/8"

3-11/16"

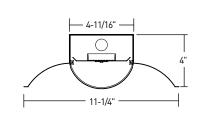
3-7/8"

LW10 SERIES



LW14 SERIES

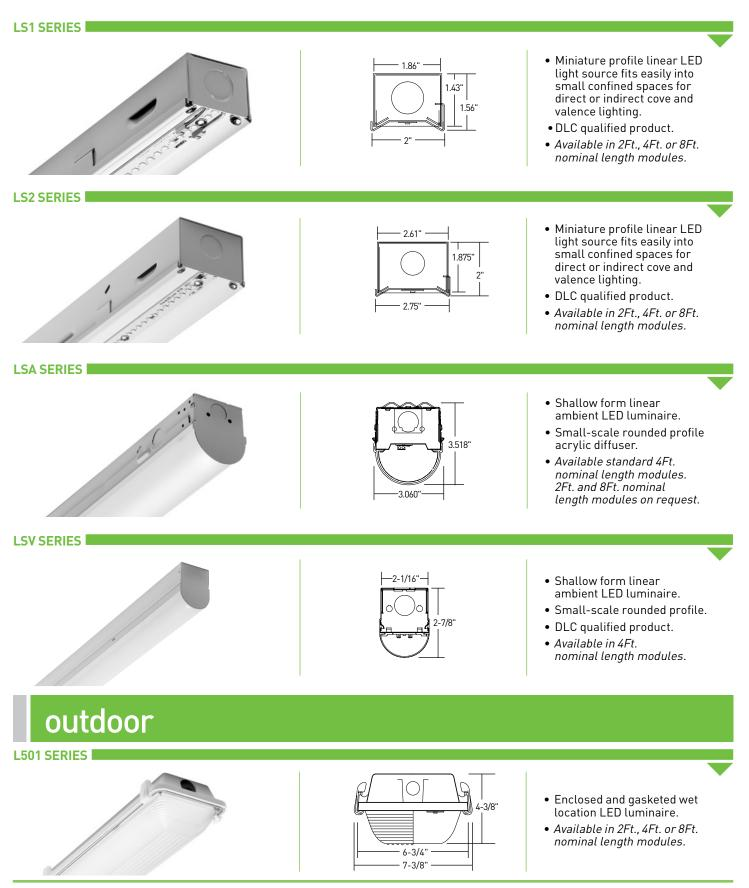


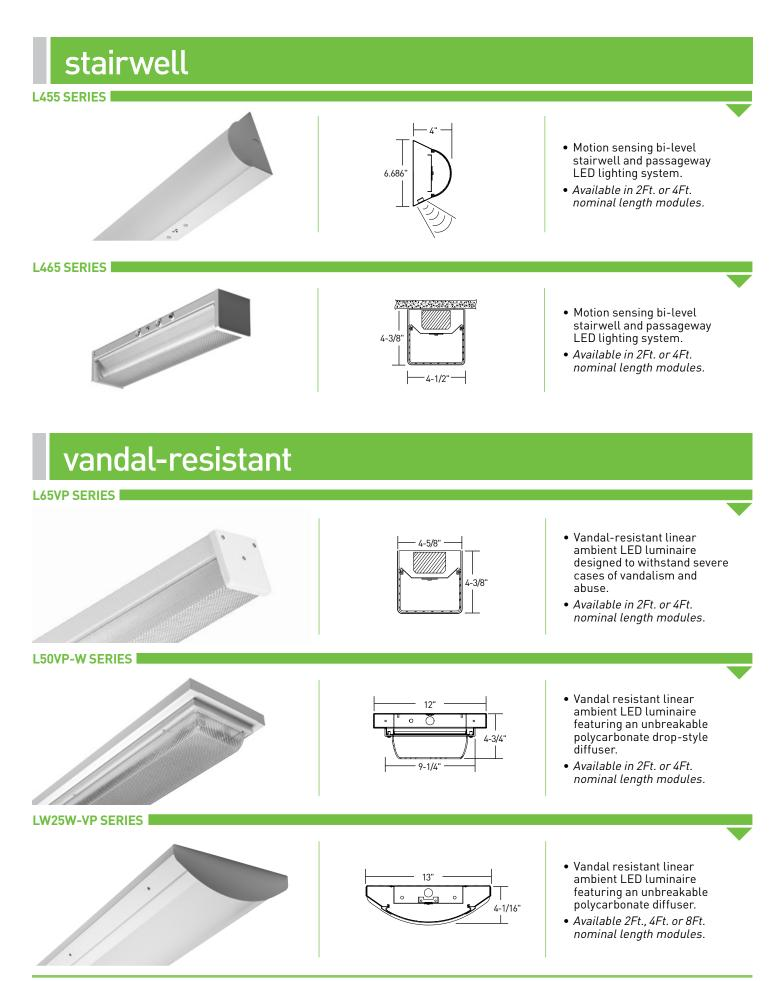


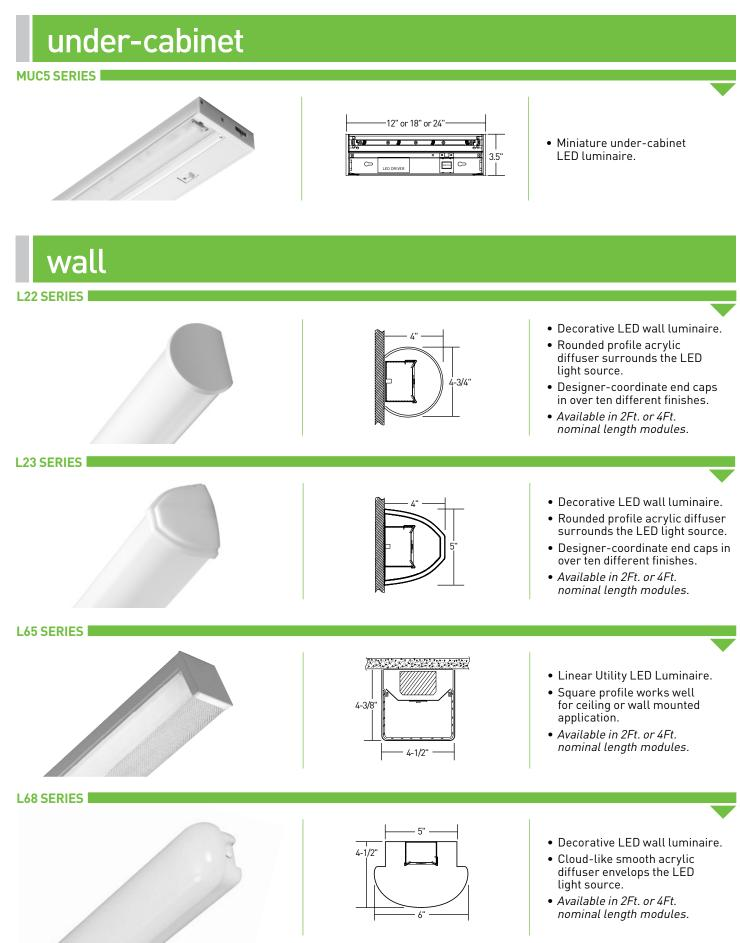
- Industrial style linear ambient LED luminaire.
- Open LED modules maximizes lumen output
- Available in 4Ft. or 8Ft. nominal length modules.
- Shallow square profile linear ambient LED luminaire.
- Flat snap-in style acrylic diffuser with optional integral side reflectors.
- Aperture reflector available.
- DLC qualified product.
- Available in 2Ft., 4Ft. or 8Ft. nominal length modules.
- Shallow form linear ambient LED luminaire.
- Small-scale rounded profile acrylic diffuser with optional integral side reflectors.
- Aperture reflector available.
- DLC qualified product.
- Available in 2Ft., 4Ft. or 8Ft. nominal length modules.
- Shallow form linear ambient LED luminaire.
- Small-scale tear drop profile acrylic diffuser with optional integral side reflectors.
- Aperture reflector available.
- DLC qualified product.
- Available in 2Ft. or 4Ft. nominal length modules.
- Shallow form linear ambient LED luminaire.
- Larger-scale rounded profile acrylic diffuser with optional integral side reflectors.
- Aperture reflector available.
- DLC qualified product.
- Available in 2Ft., 4Ft. or 8Ft. nominal length modules.

16

strip







STAY CONNECTED WITH MERCURY LIGHTING



Instagram instagram.com/mercurylightingproducts Facebook facebook.com/mercltg Digital Catalog mercltgcatalogs.com/led

SINCE 1946



800.637.2584 mercltg.com