
LIGHTSTRE**/**MS

MLS2-N5/F SERIES 🗲 LIGHTNING PROGRAM

RECESSED MOUNT FOR DRYWALL CEILINGS

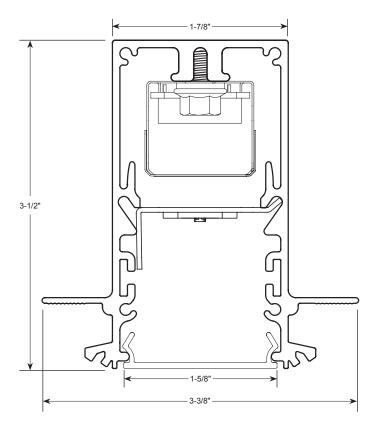
Architectural Linear LED Illuminating System | LIGHTSTREAMS 2



Features

- Extruded aluminum housing for perfectly straight lines of light.
- Narrow profile; 1-7/8-inch width. Linear lengths; 2-ft. and above in
- increments of one-inch. Custom formulated high diffusion
- extruded acrylic lens.
- Non-glare matte-white polyester powder coating finish.
- Recessed for drywall ceiling types;
- trimless or overlapping flange trim. Cataloged standard or custom set lumens-per-foot performances.
- 80 CRI standard. 90 CRI available.
- Continuous dimming capability down to 1% on 0-10V controls.
- IC rated. CCEA option available.
- Fixture lumens per watt ratios up to
- 105. • Tunable white feature optional.
- · Lighting controls and sensors.
- Standard and custom corners.
- American Made.
- Lightning Program eligible (ships in 15 days or less): See ordering data for options.





Performance - HTA Based on 4Ft. Module, 3500K, 80 CRI, HTA diffuser- Signify LV6 LED Boards

Lumens per Foot (LF)	Delivered Lumens (L)	System Watts (W)	Lumens per Watt (LPW)	
400	1600	15.2	105	Mult
500	2000	19.1	105	
625	2500	24.4	102	300
825	3300	32.9	100	350
960	3840	39.0	98	400

ultiplier for other	DELIVERING UP TO
olor Temp (K) 00K 97% 00K 100% 00K 102%	105
00K 103%	YEN'S PER W

Actual performance may differ by +/- 5% when operating between 120V-277V +/- 10%. Consult Factory for 90 CRI performances.

Performance - ASO

Based on 4Ft. Module, 3500K, 80 CRI, ASO diffuser- Signify LV6 LED Boards

Lumens per Foot (LF)	Delivered Lumens (L)	System Watts (W)	Lumens per Watt (LPW)	
400	1600	22.2	72	Multipli Color T
500	2000	28.4	70	3000K
625	2500	36.1	69	3500K
670	2680	39.0	69	4000K 5000K



Actual performance may differ by +/- 5% when operating between 120V-277V +/- 10% Consult Factory for 90 CRI performances.





Mercury Lighting Products Co, Inc. | 20 Audrey Place STE 2 | Fairfield, NJ 07004-3416 | Tel: 800.637.2584 | Fax: 973.244.9522 | mercltg.com Specifications subject to change, consult factory when critical.

Fixture Type:

MLS2-N5/F Series | LIGHTSTREAMS 2 🔗

Architectural Linear LED Illuminating System | Recessed Mount for Drywall Ceilings Ex: MLS2-N5-144-825-35K-HTA-1%-U-EM12-S1

Module or Lumens/ Standby Series Mounting Color Temp Diffuser Driver Voltage Lighting Controls Misc. Row Length Modules* Ft EM7 MLS2 N5 48 400 30K HTA 1% U **S1** WL LightStreams 2 Trimless 48" Length High 0-10% Uni Philips EasySense UL "Suitable EM10 500 35K 120V-277V Transmission Plaster-In for Dimming EM12 (Bluetooth) for HTA 625 40K LP-MLS2 96 Wet Locations" 5/8" Drywall Acrvlic Lightning Program 96" Length 825 1% DD 1 S11 50K labeled N1 80 CRI ASO Enlighted Micro (SU5ECL) 960 Upon 0-10% 120V No Option 144 CCEA Trimless Acrvlic Dimmina Request 144" Length 400 Smooth Opal Plaster-In for Meets the Dim to Dark S12 277V 1/2" Drywall 500 тw (Performance City of Lutron Athena Node ASO SR 625 27K-65K is reduced Chicago х Custom or (Color-White) Sensor Row Length. 24' with this As Environmental 670 Overlapping 927K diffuser) Ready and above in 1" Specified S13 Flange Trim 930K 90 CRI 935K (Required Lutron Athena Node specifications. Increments Custom for Certain (Color-Black) Ex in inches: Lumen 940K Controls, 82, 384, etc. S14 Packages Contact Lutron Athena Sensor Factory) (Color-White) eL eldoLED S15 Solo 0.1% Lutron Athena Sensor LDE1 (Color-Black) Lutron Hi-017 Lume Leviton PIR ZLS05-ILW As Specified No Option

(f) All options highlighted in BLUE are eligble for Lightning Program (same quality product, shipped in 15 days or less)

*Available in modules of 4-ft. and longer. / Maximum 625 Lumens per foot packages.

Housings

Extruded aluminum profile in a 0.080-inch wall thickness. Maximum length of each linear component is 12-ft.

.060 aluminum ends are provided where needed at row termini.

A one-piece 14GA galvanized steel joiner/aligner bracket is provided for each joint between housings.

Internal cold-rolled steel components.

Housing intended for recessing into drywall type ceilings systems.

Trimless housing for plaster-in or overlapping flange trim. See ceiling types section.

A custom formulated non-glare matte-white polyester powder coating provides an extremely durable and long lasting finish.

Diffusers

Seamless fit diffusers. Flawless and consistent end-to-end fit.

HTA diffuser: extruded from custom formulated high transmission white acrylic material. Specify when the highest performance levels are required.

ASO diffuser: extruded from custom formulated smooth opal acrylic material. Specify when a more esthetically white appearance is desired.

Smooth finish on both diffusers compliments the architectural elements.

LED Modules

High performance linear configured LED module boards. Each board consists of multiple mid-power, high efficacy LEDs in a precise layout eliminating the need for supplemental heat sinking.

The boards produce an even and diffuse light which maximizes optical efficiency.

Compatible with the dimming performance of the LED driver.

Color temperatures available 80 CRI: 3000K, 3500K and 4000K. Upon request: 5000K.

Color temperatures available 90 CRI: 2700K, 3000K, 3500K and 4000K.



Tunable White Option

Field tunable range 2700K through 6500K. 80CRI.

LED Drivers

Factory programmable constant current LED power supply.

Multiple standard drive current outputs (factory set by Mercury) are cataloged with their corresponding lumensper-foot offering. Upon request, custom drive current outputs and lumens-per-foot options are available.

Note: Certain cataloged lumens-per-foot offerings may be provided with a non-programmable constant current LED power supply at Mercury's discretion. Contact factory if critical.

Universal voltage input, 120V-277V, 50HZ-60HZ. Continuous dimming capability down to 1%-standard. 0.1% available upon request.

Dim to Dark option available upon request.

Sensor ready (SR) drivers compatible with most lighting controls are optional. Consult factory.

Lutron driver available: LDE1 series. (Limited to 625 Lumens per foot packages).

Standby Lighting Options

Self contained module, 7W, 10W or 12W as specified. Battery backup upon loss of power. Available in modules of 4-ft. and longer. (Limited to 625 Lumens per foot packages).

Integral Lighting Controls

Various lighting controls and sensors are optional. Consult factory.

Corners

Standard 90 degree corners. Custom angled corners.

Installations

Designed for recessed installation into drywall type ceiling systems.

See ceiling types section for typical installations. Trimless housing requires plastering-in after installation.

Overlapping trim neatly closes off drywall opening. For all recessed grid applications see appropriate specification sheets for those ceiling types.

Lengths of 12-ft. and less to use one housing with two ends pre-installed.

Lengths over 12-ft. will be engineered to job requirements using multiple housings with one end

pre-installed at each row end.

Lengths over 12-ft. will include appropriate job required quick-connect plug-thru wire harnesses and housing joiners.

Options -

Wiring access plate provided on top. End plates have 7/8" KO.

Certificate of Safety Compliance and Listings

Luminaire: UL and CUL listed 1598 and bears their label. Suitable for damp locations.

Optional: Suitable for wet locations marking is available. Some limitations apply. Contact factory for all details. IC rated.

IC rated.

CCEA option meets the City of Chicago Environmental Air specifications.

Lightning Program (*)

Same quality product, shipped in 15 days or less (if drawings are required, 15 days or less starts after drawings are released).

Entire order must qualify for Lightning Program in order to meet freight charges. Please contact our sales team if unsure your order will qualify.

Options highlighted in Blue, 500 linear feet or less, are eligible for quick ship Lightning Program.

Relates to straight runs ONLY.

Other variations not highlighted in blue may be available under Lightning Program. Please consult factory. Specify LP-MLS2 when placing order if you would like to use Lightning Program.

Warranty

5-year limited warranty is standard. Special 10-year warranty available on a job-to-job basis. Complete LED warranty terms available at www.mercltq.com.

Actual performance may differ as a result of end-user environment and application.

Most LED luminaires are suitable to operate in ambient temperatures from -20C (-4F) to 25C (77F).

The following exclusions apply: Luminaires with optional standby lighting option, integral lighting controls options, or wireless control options. Consult factory.

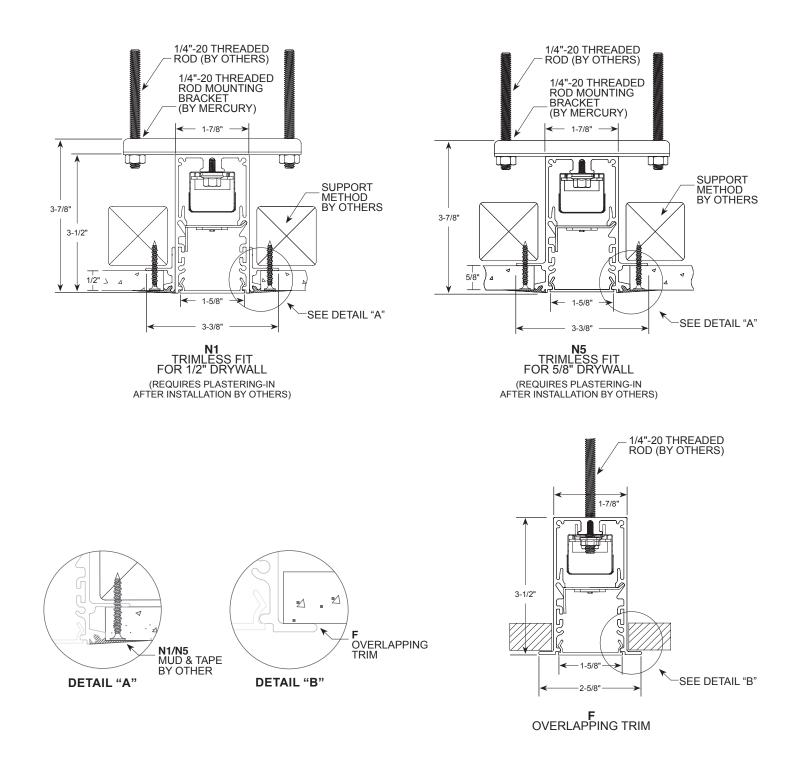
LM-79 testing was measured under a controlled 25C (77F) ambient operating temperature.

Mercury Lighting Products Co, Inc. | 20 Audrey Place STE 2 | Fairfield, NJ 07004-3416 | Tel: 800.637.2584 | Fax: 973.244.9522 | mercltg.com Specifications subject to change, consult factory when critical.

MLS2-N5/F Series | LIGHTSTREAMS 2 (\checkmark)

Architectural Linear LED Illuminating System | Recessed Mount for Drywall Ceilings

Dimensional Data



ARCHITECTURAL

Mercury Lighting Products Co, Inc. | 20 Audrey Place STE 2 | Fairfield, NJ 07004-3416 | Tel: 800.637.2584 | Fax: 973.244.9522 | mercltg.com Specifications subject to change, consult factory when critical.